

Please indicate how much you agree	Title 1		Key		ee		~ o	ė,	9	9
or disagree with the following statements about this school.	School	Strongly Agree	Don't Know Disagr	ee Strongly Disagree	% Agree	HU % Agree	nHU % Agree	% Agree ES	% Agree MS	% Agree
This school is a supportive and inviting place for students to learn.	Not Title 1		73%	27%	100% (11)	100% (3)	100% (8)	% (0)	100% (11)	% (0)
	District	46%	44%	8%	90% (969)	91% (101)	90% (868)	89% (575)	85% (125)	95% (200
This school sets high standards for academic performance for all students.	Not Title 1	27%	73%		100% (11)	100% (3)	100% (8)	% (0)	100% (11)	% (0)
	District	37%	44%	15%	81% (959)	88% (100)	80% (859)	84% (570)	74% (125)	78% (198
This school promotes academic success for all students.	Not Title 1	36%	55%	9%	91% (11)	67% (3)	100% (8)	% (0)	91% (11)	% (0)
	District	36%	47%	14%	83% (960)	84% (100)	83% (860)	83% (572)	75% (123)	89% (198
This school emphasizes helping students academically when they need it.	Not Title 1	18%	64%	9% 9%	82% (11)	67% (3)	88% (8)	% (0)	82% (11)	% (0)
,	District	41%	45%	11%	86% (959)	90% (99)	86% (860)	85% (568)	81% (124)	93% (198
This school provides adequate counseling and support services for students.	Not Title 1	27%	45%	18% 9%	73% (11)	33% (3)	88% (8)	% (0)	73% (11)	% (0)
	District	30%	39%	21% 10%	69% (952)	70% (99)	69% (853)	64% (570)	62% (122)	85% (196
This school emphasizes teaching lessons in ways relevant to students.	Not Title 1	36%	64%		100% (11)	100% (3)	100% (8)	% (0)	100% (11)	% (0)
	District	39%	51%	7%	90% (937)	91% (97)	90% (840)	91% (558)	83% (120)	91% (192
This school is a supportive and inviting place for staff to work.	Not Title 1	36%	45%	9% 9%	82% (11)	100% (3)	75% (8)	% (0)	82% (11)	% (0)
all to work.	District	34%	42%	16% 8%	76% (969)	76% (101)	75% (868)	76% (574)	70% (124)	75% (200
This school has an atmosphere of trust and mutual respect.	Not Title 1	9%	64%	18% 9%	73% (11)	33% (3)	88% (8)	% (0)	73% (11)	% (0)
	District		and the second s		700/	700/	700/	700/	000/	070

District

Not Title 1

District

29%

27%

21%

to do your job effectively.

This school provides the materials, resources,

and training (professional development) needed

68%

(124)

64%

(11)

64%

(121) (197)

67%

(200)

%

(0)

63%

70%

(964)

64%

(11)

67%

(957)

10%

9%

72%

(100)

67%

(3)

67%

(98)

70%

(864)

63%

(8)

67%

(859)

70%

(572)

%

(0)

67%

(568)

Please indicate how much you agree	Title 1		Key		O			Ø.	d)	a)
or disagree with the following statements about this school.	School	Strongly Agree Agree	Don't Know Disagree	Strongly Disagree	% Agree	HU % Agree	nHU % Agree	% Agree ES	% Agree MS	% Agree
Teachers here make it clear to students that bullying is not tolerated.	Not Title 1	45%	45%	9%	91% (11)	100% (3)	88% (8)	% (0)	91% (11)	% (0)
	District	38%	51%	8%	89% (891)	88% (100)	89% (791)	89% (522)	86% (118)	89% (184
If a student was bullied, he or she would tell one of the teachers or staff at school.	Not Title 1	18%	64%	18%	82% (11)	100%	75% (8)	% (0)	82% (11)	% (0)
	District	18%	62%	17%	79% (888)	80% (99)	79% (789)	84% (520)	70% (118)	70% (184
Students tell teachers when other students are being bullied.	Not Title 1	18%	64%	18%	82% (11)	100% (3)	75% (8)	% (0)	82% (11)	% (0)
3	District	17%	61%	18%	77% (883)	75% (100)	78% (783)	82% (520)	71% (117)	67% (180
If a student tells a teacher that someone is bullying her or him, the teacher will do something	Not Title 1	36%	64%		100% (11)	100% (3)	100% (8)	% (0)	100% (11)	% (0)
help.	District	36%	56%		92% (885)	91% (100)	92% (785)	92% (519)	91% (117)	95% (183
Students here try to stop bullying when they see it happening.	Not Title 1	18%	55%	27%	73% (11)	100% (3)	63% (8)	% (0)	73% (11)	% (0)
9	District	13%	52%	29%	65% (883)	57% (100)	66% (783)	64% (517)	60% (118)	70% (182
There is a lot of tension in this school between people of different cultures, races, or ethnicities.	Not Title 1	18%	64%	18%	18% (11)	0% (3)	25% (8)	% (0)	18% (11)	% (0)
,,	District	16%	55%	21%	21% (882)	23% (100)	21% (782)	21% (515)	29% (117)	20% (184
Students in this school respect each other's differences (e.g., gender, race, culture, sexual	Not Title 1	55%	369	6 9%	91% (11)	100% (3)	88% (8)	% (0)	91% (11)	% (0)
orientation).	District	21%	62%	14%	83% (885)	83% (99)	83% (786)	81% (518)	79% (116)	91% (184
Adults in this school respect differences in students (e.g., gender, race, culture, sexual	Not Title 1	45%	45%	9%	91% (11)	100%	88% (8)	% (0)	91% (11)	% (0)
orientation).	District	44%	51%		95% (887)	93% (100)	95% (787)	94% (519)	95% (118)	95% (184
Teachers show that they think it is important for students of different races and cultures at this	Not Title 1	45%	55%)	100%	100%	100%	% (0)	100%	% (0)
hool to get along with each other.	District	44%	50%		94% (886)	93% (100)	95% (786)	94% (518)	97% (117)	94%



Please indicate how much you agree	Title 1		Key		90	- 0	> 0	O	ė	9
or disagree with the following statements about this school.	School	Strongly Agree	Don't Know Dis	agree Strongly Disagree	% Agree	HU % Agree	nHU % Agree	% Agree ES	% Agree MS	% Agree HS
Students enjoy spending time together during school activities.	Not Title 1	36%	64	1%	100% (11)	100% (3)	100% (8)	% (0)	100% (11)	% (0)
	District	34%	60%		94% (888)	95% (100)	94% (788)	95% (519)	96% (118)	94% (185)
Students enjoy collaborating on projects in class.	Not Title 1	36%	64	1%	100% (11)	100% (3)	100% (8)	% (0)	100% (11)	% (0)
	District	30%	58%		87% (881)	94% (100)	87% (781)	89% (515)	87% (117)	86% (184)
Students care about one another.	Not Title 1	36%	64	1%	100% (11)	100% (3)	100% (8)	% (0)	100% (11)	% (0)
	District	29% 63%			92% (884)	90% (100)	92% (784)	92% (518)	88% (117)	94% (185)
Students treat each other with respect.	Not Title 1	9% 73%		18%	82% (11)	100% (3)	75% (8)	% (0)	82% (11)	% (0)
	District	14%	64%	18%	79% (886)	79% (101)	78% (785)	76% (519)	73% (117)	89% (184)
Students get along well with one another.	Not Title 1	27%	64%	9%	91% (11)	100% (3)	88% (8)	% (0)	91% (11)	% (0)
	District	17%	67%	13%	85% (886)	85% (101)	84% (785)	81% (519)	81% (117)	96% (184)
This school encourages students to feel responsible for how they act.	Not Title 1	18%	73%	9%	91% (11)	67% (3)	100% (8)	% (0)	91% (11)	% (0)
•	District	25%	51%	17% 7%	75% (884)	78% (100)	75% (784)	78% (519)	68% (117)	67% (183)
Students are often given rewards for being good.	Not Title 1	36%	9% 45	9%	36% (11)	67% (3)	25% (8)	% (0)	36% (11)	% (0)
	District	16%	50%	24%	65% (881)	73% (101)	64% (780)	77% (515)	53% (116)	48% (183)
This school encourages students to understand how others think and feel.	Not Title 1	18%	64%	18%	82% (11)	67% (3)	88% (8)	% (0)	82% (11)	% (0)
	District	28%	59%	11%	87% (839)	85% (97)	88% (742)	88% (506)	77% (106)	87% (166)
Students are taught that they can control their own behavior.	Not Title 1		91%	9%	91% (11)	100% (3)	88% (8)	% (0)	91% (11)	% (0)
District 27% 56%		14%	83% (839)	85% (96)	82% (743)	86% (504)	72% (108)	75% (166)		

Please indicate how much you agree	Title 1			Key			ee	- Φ	∞ Φ	e e	e e	e e
or disagree with the following statements about this school.	School	Strongly Agree	Agree	on't Know / NA	Disagree	Strongly Disagree	% Agree	HU % Agree	nHU % Agree	% Agree ES	% Agree MS	% Agree HS
This school help students solve conflicts with one another.	Not Title 1		(91%		9%	91% (11)	100% (3)	88% (8)	% (0)	91% (11)	% (0)
	District	26%		58%		14%	84% (835)	81% (95)	85% (740)	86% (505)	80% (105)	78% (165)
This school encourages students to care about how others feel.	Not Title 1	9%		91%			100% (11)	100% (3)	100% (8)	% (0)	100% (11)	% (0)
	District	30%		57%	%	11%	87% (841)	95% (97)	86% (744)	87% (506)	80% (107)	88% (167)
Teachers go out of their way to help students.	Not Title 1	36%			64%		100% (11)	100% (3)	100% (8)	% (0)	100% (11)	% (0)
	District	43%	%		52%		95% (840)	93% (98)	95% (742)	95% (501)	94% (109)	93% (169)
Classes challenge students.	Not Title 1	10%		82 ^c	%		100% (11)	100% (3)	100% (8)	% (0)	100% (11)	% (0)
	District	25%		63%		10%	88% (806)	93% (94)	88% (712)	89% (481)	87% (107)	90% (162)
Adults at this school treat all students with respect.	Not Title 1	9%		91%			100% (11)	100% (3)	100% (8)	% (0)	100% (11)	% (0)
•	District	29%		60°	%	10%	89% (848)	82% (98)	90% (750)	89% (506)	89% (109)	88% (172)
The school rules are fair.	Not Title 1	9%		82%		9%	91% (11)	100% (3)	88% (8)	% (0)	91% (11)	% (0)
	District	31%		56°	%	9%	88% (844)	90% (99)	88% (745)	89% (506)	85% (109)	85% (169)
Students in this school are well-behaved.	Not Title 1	9%	7	73%		18%	82% (11)	100% (3)	75% (8)	% (0)	82% (11)	% (0)
	District	15%	50%		25	10%	65% (847)	69% (99)	64% (748)	61% (505)	65% (109)	78% (172)
The rules in the school are too strict.	Not Title 1	64%				36%	0% (11)	0% (3)	0% (8)	% (0)	0% (11)	% (0)
	District	58%			36%	6% (842)	9% (98)	6% (744)	7% (506)	4% (108)	5% (170)	
It is easy for students to get kicked out of class or get suspended.	Not Title 1		55%		45	%	0% (11)	0% (3)	0% (8)	% (0)	0% (11)	% (0)
	District		44%		49%	6	7% (835)	9% (95)	7% (740)	8% (503)	2% (108)	7% (169)

Please indicate how much you agree	Title 1		Key		9 0	. 0	> 0	e e	e e	Ф
or disagree with the following statements about this school.	School	Strongly Agree	Agree Don't Know / NA	Disagree Strongly Disagree	% Agree	HU % Agree	nHU % Agree	% Agree ES	% Agree MS	% Agree HS
Students get in trouble for breaking small rules.	Not Title 1		64%	36%	0% (11)	0% (3)	0% (8)	% (0)	0% (11)	% (0)
	District	8%	52%	38%	10% (834)	12% (97)	10% (737)	11% (498)	8% (108)	7% (169)
Teachers are very strict here.	Not Title 1	18%	36%	45%	18% (11)	33% (3)	13% (8)	% (0)	18% (11)	% (0)
	District	12%	70%	18%	12% (839)	9% (97)	13% (742)	14% (500)	13% (109)	4% (170)
Rules in this school are made clear to students.	Not Title 1	27%	36%	27% 9%	64% (11)	67% (3)	63% (8)	% (0)	64% (11)	% (0)
	District	19%	57%	18% 7%	75% (844)	82% (98)	75% (746)	82% (507)	72% (109)	52% (168)
Students understand expectations for their conduct.	Not Title 1	18%	55%	18% 9%	73% (11)	67% (3)	75% (8)	% (0)	73% (11)	% (0)
	District	19%	55%	19% 7%	74% (843)	77% (98)	73% (745)	78% (504)	72% (109)	59% (170)
Students know what the rules are.	Not Title 1	18%	55%	18% 9%	73% (11)	67% (3)	75% (8)	% (0)	73% (11)	% (0)
	District	21%	58%	16%	80% (847)	84% (98)	79% (749)	85% (508)	83% (109)	59% (170)
This school makes it clear how students are expected to act.	Not Title 1	18%	45%	27% 9%	64% (11)	67% (3)	63% (8)	% (0)	64% (11)	% (0)
•	District	22%	53%	19%	75% (847)	81% (98)	74% (749)	81% (508)	72% (109)	53% (169)
This school clearly communicates rules and behavioral expectations for students.	Not Title 1	18%	45%	27% 9%	64% (11)	67% (3)	63% (8)	% (0)	64% (11)	% (0)
·	District	21%	51%	21%	72% (847)	81% (98)	71% (749)	79% (509)	68% (108)	51% (171)
Students at this school follow the rules of conduct.	Not Title 1	9%	73%	9% 9%	82% (11)	67% (3)	88% (8)	% (0)	82% (11)	% (0)
	District	10%	53%	27% 10%	63% (847)	65% (98)	63% (749)	62% (507)	64% (108)	62% (171)
The school staff work in a school environment that is safe.	Not Title 1	36%	6	64%	100% (11)	100% (3)	100% (8)	% (0)	100% (11)	% (0)
	District	23%	58%	13%	80% (850)	78% (97)	81% (753)	80% (509)	78% (107)	83% (172)

Please indicate how much you agree	Title 1		K	Čey		ge Ge	- 0	> 0	e e	e	ee
or disagree with the following statements about this school.	School	Strongly Agree	Agree	t Know Disagree	Strongly Disagree	% Agre	HU % Agree	nHU % Agree	% Agre ES	% Agre MS	% Agre HS
The school staff and administration have a shared vision.	Not Title 1		45%	45%	9%	45% (11)	33% (3)	50% (8)	% (0)	45% (11)	% (0)
	District	17%	48%	25	% 10%	65% (831)	71% (98)	64% (733)	66% (494)	60% (106)	60% (169)
Policies and procedures about student conduct are clearly understood by the school staff.	Not Title 1	9%	45%	27%	18%	55% (11)	33% (3)	63% (8)	% (0)	55% (11)	% (0)
	District	14%	46%	28%	12%	60% (841)	61% (98)	60% (743)	64% (504)	54% (108)	48% (171)
School administrators consistently enforce rules for student conduct.	Not Title 1		45%	36%	18%	45% (11)	33% (3)	50% (8)	% (0)	45% (11)	% (0)
	District	13%	39%	26%	22%	52% (831)	55% (96)	51% (735)	55% (500)	45% (106)	40% (169)

Agree or Disagree:	Title 1			Key			ree	e o	% e	ee.	ee	ee
This school	School	Strongly Agree	Agree	Don't Know / NA	Disagree	Strongly Disagree	% Agr	HU % Agree	nHU % Agree	% Agree ES	% Agree MS	% Agree HS
This school provides the materials, resources, and training (professional development) needed	Not Title 1	18%	36°	%	45%		55% (11)	33% (3)	63% (8)	% (0)	55% (11)	% (0)
to work with special education (IEP) students.	District	12%	41%		36%	10%	53% (911)	56% (93)	53% (818)	51% (541)	47% (118)	58% (183)
This school encourages opportunities for students to decide things like class activities or rules.	Not Title 1	18%		55%		27%	73% (11)	33% (3)	88% (8)	% (0)	73% (11)	% (0)
	District	23%		56%		18%	79% (907)	86% (91)	78% (816)	82% (542)	73% (119)	77% (185)
This school gives all students equal opportunity to participate in classroom discussions or activities.	Not Title 1	18%		82	2%		100% (11)	100% (3)	100% (8)	% (0)	100% (11)	% (0)
	District	369	%		56%		92% (926)	90% (98)	92% (828)	92% (557)	88% (118)	91% (186)
This school gives all students equal opportunity to participate in numerous extracurricular and	Not Title 1	36°	%		55%	9%	91% (11)	100% (3)	88% (8)	% (0)	91% (11)	% (0)
enrichment activities.	District	33%		489	%	13%	82% (927)	81% (95)	82% (832)	80% (554)	79% (121)	92% (192)
This school gives students opportunities to "make a difference" by helping other people, the school,	Not Title 1	27%		55%		18%	82% (11)	67% (3)	88% (8)	% (0)	82% (11)	% (0)
or the community (e.g., service learning).	District	26%		46%		25%	71% (908)	69% (93)	72% (815)	66% (538)	59% (118)	91% (191)

PPS Successful School Survey 2016-17

Agree or Disagree:	Title 1		Ke	у		ee	» e	% ex	ee	ee	ee
This school	School	Strongly Agree Agr	Don't k	Disagree	Strongly Disagree	% Agree	HU % Agree	nHU % Agree	% Agree ES	% Agree MS	% Agree HS
This school encourages students to enroll in rigorous courses (such as honors and AP),	Not Title 1	14%		86%		100% (7)	100% (1)	100% (6)	% (0)	100% (7)	% (0)
regardless of their race, ethnicity, or nationality.	District	31%	4	14%	18% 7%	75% (617)	71% (65)	76% (552)	65% (297)	79% (94)	93% (189)
This school emphasizes using instructional materials that reflect the culture or ethnicity of its	Not Title 1	9%	73%		18%	82% (11)	100% (3)	75% (8)	% (0)	82% (11)	% (0)
students.	District	29%		53%	16%	82% (908)	79% (95)	82% (813)	83% (541)	79% (117)	84% (184)
This school has staff examine their own cultural biases through professional development or other	Not Title 1	27%		55%	18%	82% (11)	67% (3)	88% (8)	% (0)	82% (11)	% (0)
processes.	District	42%		49%	7%	91% (936)	84% (96)	91% (840)	89% (554)	93% (122)	94% (190)
This school considers closing the racial/ethnic achievement gap a high priority.	Not Title 1	36%		55%	9%	91% (11)	67% (3)	100% (8)	% (0)	91% (11)	% (0)
	District	45%		44%	8%	90% (934)	78% (97)	91% (837)	88% (553)	92% (121)	94% (192)
This school fosters an appreciation of student diversity and respect for each other.	Not Title 1	50%		42%	8%	92% (12)	100%	89% (9)	% (0)	92% (12)	% (0)
, ,	District	41%		47%	8%	88% (955)	84% (101)	89% (854)	87% (565)	87% (122)	94% (198)
This school emphasizes showing respect for all students' cultural beliefs and practices.	Not Title 1	33%		58%	8%	92% (12)	100% (3)	89% (9)	% (0)	92% (12)	% (0)
	District	46%		46%		92% (953)	87% (101)	92% (852)	90% (564)	92% (121)	95% (198)
This school clearly communicates to students the consequences of breaking school rules.	Not Title 1	42%		42%	17%	42% (12)	67% (3)	33% (9)	% (0)	42% (12)	% (0)
g	District	17%	35%	28%	19%	52% (953)	51% (101)	52% (852)	55% (564)	47% (122)	42% (197)
This school handles discipline problems fairly.	Not Title 1	17% 33%		42%	8%	50% (12)	67% (3)	44% (9)	% (0)	50% (12)	% (0)
	District	17% 39%		26%	15%	56% (947)	54% (101)	57% (846)	58% (559)	49% (122)	51% (196)
This school effectively handles student discipline and behavioral problems.	Not Title 1	8% 33%		42%	17%	42% (12)	67% (3)	33% (9)	% (0)	42% (12)	% (0)
	District	14% 33	3%	30%	21%	47% (947)	49% (101)	47% (846)	47% (561)	45% (122)	41% (194)

Agree or Disagree:	Title 1			Key				Agree	%e	%e	ree	ree	Agree HS
This school	School	Strongly Agree	Agree	Don't Know / NA	Disa	gree	Strongly Disagree	% Agı	HU % Agree	nHU % Agree	% Agree ES	% Agree MS	% Agi HS
This school is a safe place for students.	Not Title 1	8%		92%				100% (12)	100% (3)	100% (9)	% (0)	100% (12)	% (0)
	District	28%		48%			15% 8%	76% (948)	70% (101)	77% (847)	74% (562)	69% (121)	85% (195)
This school is a safe place for staff.	Not Title 1	25%			75%			100% (12)	100% (3)	100% (9)	% (0)	100% (12)	% (0)
	District	29%		49%			14% 8%	78% (948)	73% (101)	79% (847)	76% (559)	79% (122)	83% (197)
This school is welcoming to and facilitates parent involvement.	Not Title 1	8%		92%				100% (12)	100% (3)	100% (9)	% (0)	100% (12)	% (0)
	District	36%		5	0%		9%	86% (946)	84% (101)	86% (845)	87% (558)	83% (121)	85% (197)
This school has clean and well–maintained facilities and property.	Not Title 1	8%	42%		4	2%	8%	50% (12)	67% (3)	44% (9)	% (0)	50% (12)	% (0)
	District	21%	40)%		25%	14%	61% (945)	63% (101)	60% (844)	63% (559)	64% (121)	51% (195)
This school promotes personnel participation in decision-making that affects school practices and	Not Title 1	8%		75%			17%	83% (12)	67% (3)	89% (9)	% (0)	83% (12)	% (0)
policies.	District	16%	50)%		23%	11%	66% (891)	62% (99)	67% (792)	65% (525)	65% (119)	66% (182)
This school motivates students to learn.	Not Title 1	25%			75%			100% (12)	100%	100%	% (0)	100% (12)	% (0)
	District	26%		61%)		10%	88% (902)	87% (100)	88% (802)	89% (533)	80% (119)	88% (186)
This school provides the supports needed for teaching culturally and linguistically diverse	Not Title 1		70%				30%	70% (10)	33% (3)	86% (7)	% (0)	70% (10)	% (0)
students.	District	17%		56%			24%	72% (878)	69% (99)	73% (779)	75% (520)	59% (113)	73% (183)
This school encourages parents to be active partners in educating their child.	Not Title 1	17%		839	%			100% (12)	100%	100%	% (0)	100% (12)	% (0)
parallel and during their order.	District	27%		59%)		12%	87% (887)	88% (96)	87% (791)	88% (528)	84% (115)	86% (182)
This school uses objective data such as surveys, attendance, and test scores in making school	Not Title 1	17%	5	0%		25%	% 8%	67% (12)	33% (3)	78% (9)	% (0)	67% (12)	% (0)
marayamant dagisiana		24%		58%			14%	82% (856)	81% (98)	82% (758)	82% (503)	75% (114)	87% (180)

Agree or Disagree:	Title 1			Key			ee	° e	% e.	ee	ee	9
This school	School	Strongly Agree	Agree	Don't Know / NA	Disagree	Strongly Disagree	% Agree	HU % Agree	nHU % Agree	% Agre ES	% Agree MS	% Agree HS
This school takes steps to minimize paper work.	Not Title 1	17%	42%)		42%	58% (12)	100% (3)	44% (9)	% (0)	58% (12)	% (0)
	District	12%	51%		2	8% 10%	62% (829)	59% (94)	63% (735)	64% (486)	59% (106)	60% (177)
This school provides adequate benefits (e.g., salary, fringe benefits and retirement options) to	Not Title 1	8%	42%		25%	25%	50% (12)	33% (3)	56% (9)	% (0)	50% (12)	% (0)
support my continued employment.	District	14%	5	6%		20% 10%	71% (867)	69% (98)	71% (769)	71% (509)	67% (112)	72% (181)
This school provides relevant training for para educators and educational assistants.	Not Title 1	29%			71%		29% (7)	% (0)	29% (7)	% (0)	29% (7)	% (0)
	District	7%	44%		35%	14%	51% (621)	53% (68)	51% (553)	49% (399)	51% (70)	57% (95)
This school provides complete state adopted instructional materials for students with IEPs.	Not Title 1	9%	55%		2	7% 9%	64% (11)	100% (2)	56% (9)	% (0)	64% (11)	% (0)
	District	8%	43%		31%	17%	51% (725)	58% (85)	50% (640)	50% (422)	46% (102)	55% (146)
This school collaborates well with community organizations to help address substance use or	Not Title 1	11%	56%	6	11%	22%	67% (9)	67% (3)	67% (6)	% (0)	67% (9)	% (0)
other problems among youth.	District	12%	37%		35%	13%	49% (810)	58% (96)	48% (714)	41% (481)	51% (103)	71% (167)
This school collaborates well with law enforcement organizations.	Not Title 1	11%		78%		11%	89% (9)	67% (3)	100% (6)	% (0)	89% (9)	% (0)
C	District	16%	50)%		27%	66% (813)	67% (98)	66% (715)	59% (481)	71% (104)	79% (169)
This school has sufficient resources to create a safe campus.	Not Title 1	4	14%	11%	33%	11%	44% (9)	0% (3)	67% (6)	% (0)	44% (9)	% (0)
•	District	10%	45%	79	% 28	9%	56% (808)	53% (97)	56% (711)	54% (479)	54% (104)	54% (167)
This school has sufficient resources to address substance use prevention needs.	Not Title 1	33%		ξ	56%	11%	33% (9)	67% (3)	17% (6)	% (0)	33% (9)	% (0)
	District	30)%	36%		24%	35% (803)	41% (97)	35% (706)	31% (479)	47% (102)	38% (165)
This school considers sanctions for student violations of rules and policies on a case—by—case	Not Title 1	22%		7	78%		100% (9)	100%	100% (6)	% (0)	100%	% (0)
sis with a wide range of options.	District	17%		53%	_1	11%	69% (805)	63% (97)	70% (708)	68% (478)	67% (102)	72% (167)

2010-17												uu	VIIIC
Agree or Disagree:	Title 1				K ey			9	ွမ္	% e	ee	99	9
This school	School	Strongly Agree	Agre	Dor	ı't Know / NA	Disagre	Strongly Disagree	% Agree	HU % Agree	nHU % Agree	% Agree ES	% Agre MS	% Agree HS
This school seeks to maintain a secure campus through such means as metal detectors, security	Not Title 1	33%	%	11%		56%		0% (9)	0% (3)	0% (6)	% (0)	0% (9)	% (0)
guards, or personal searches.	District	17%		36%		18%	26%	20% (812)	21% (96)	20% (716)	16% (484)	14% (102)	35% (168)
This school provides effective confidential support and referral services for students needing help	Not Title 1			78%			11% 11%	78% (9)	67% (3)	83% (6)	% (0)	78% (9)	% (0)
because of substance abuse, violence, or other problems (e.g., a Student Assistance Program).	District	12%	4(0%		32%	12%	52% (805)	53% (97)	52% (708)	42% (481)	56% (102)	74% (165)
This school considers substance abuse prevention an important goal.	Not Title 1		44%			56%		44% (9)	67% (3)	33% (6)	% (0)	44% (9)	% (0)
	District	10%	29%		38	%	19%	39% (806)	40% (97)	38% (709)	27% (481)	43% (102)	58% (167)
This school provides adequate health services for students.	Not Title 1	33%	%		33%		33%	33% (9)	0% (3)	50% (6)	% (0)	33% (9)	% (0)
	District	14%		50%		12%	18%	64% (812)	69% (98)	64% (714)	61% (484)	60% (103)	80% (168)
This school provides students with healthy food choices.	Not Title 1			78%			11% 11%	78% (9)	67% (3)	83% (6)	% (0)	78% (9)	% (0)
	District	18%		56	5%		16%	74% (812)	80% (97)	73% (715)	80% (485)	66% (103)	63% (166)
This school emphasizes helping students with their social, emotional, and behavioral problems.	Not Title 1	11%			89%))		100% (9)	100% (3)	100% (6)	% (0)	100% (9)	% (0)
	District	25%			53%		14%	78% (813)	87% (98)	77% (715)	80% (485)	71% (103)	78% (167)
How much of a problem AT THIS SCHOOL is	Title 1 School	Insign Prob	ificant olem	Mild Problem		derate oblem	Severe Problem	% Mild to Insig.	HU % Mild to Insig.	nHU % Mild to Insig.	% Mild to Insig. ES	% Mild to Insig. MS	% Mild to Insig. HS
How much of a problem at this school is student alcohol and drug use?	Not Title 1		42%			42%	17%	83% (12)	67% (3)	89% (9)	% (0)	83% (12)	% (0)
Ğ	District		59°	%		20%	16%	79% (900)	80% (97)	79% (803)	96% (531)	81% (119)	34% (187)
How much of a problem at this school is student tobacco use?	Not Title 1			92	2%		8%	100% (12)	100% (3)	100% (9)	% (0)	100% (12)	% (0)
	District			76%			17%	93% (893)	91% (98)	94% (795)	98% (526)	99% (118)	82% (186)

87%

District

99%

(120)

97%

(188)

98%

(897)

12%

98%

(99)


98%

(798)

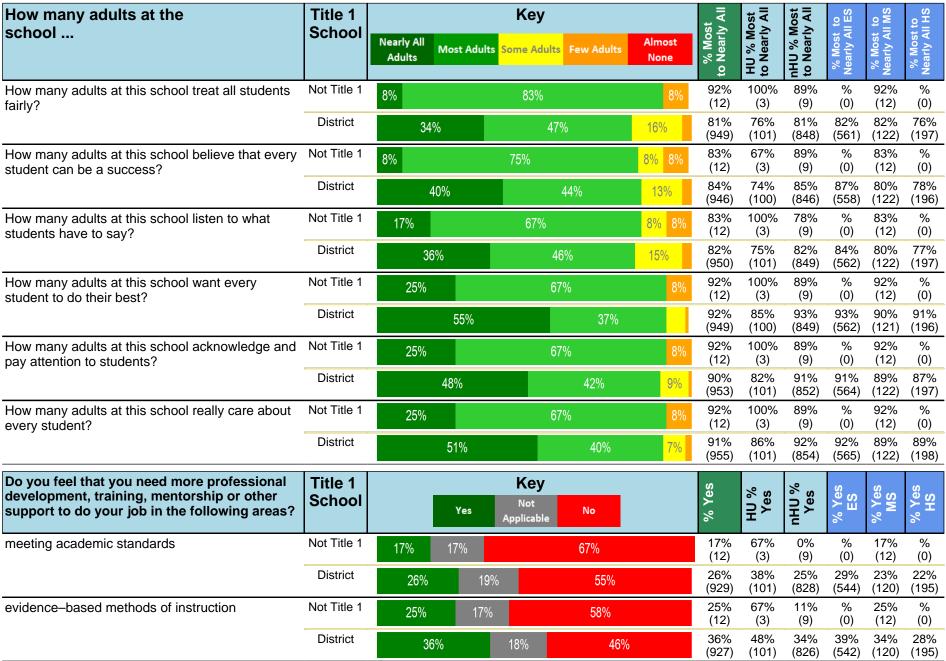
99%

(525)

How much of a problem AT THIS	Title 1		Ke	∍y		5 .	Aild ig.	Mild sig.	to ES	to MS	한 <u>오</u>
SCHOOL is	School	Insignificant Problem	Mild Problem	Moderate Problem	Severe Problem	% Mild % Insig.	HU % I to Ins	nHU % to Ins	% Mild Insig.	% Mild Insig.	% Mild Insig.
How much of a problem at this school is vandalism (including graffiti)?	Not Title 1	33%		58%	8%	92% (12)	67% (3)	100% (9)	% (0)	92% (12)	% (0)
	District	49%		33%	13%	82% (907)	80% (99)	82% (808)	87% (535)	72% (120)	68% (189)
How much of a problem at this school is theft?	Not Title 1	33%		67%		100% (12)	100% (3)	100% (9)	% (0)	100% (12)	% (0)
Dist		52%		34%	10%	86% (906)	84% (99)	87% (807)	89% (533)	89% (120)	74% (189)





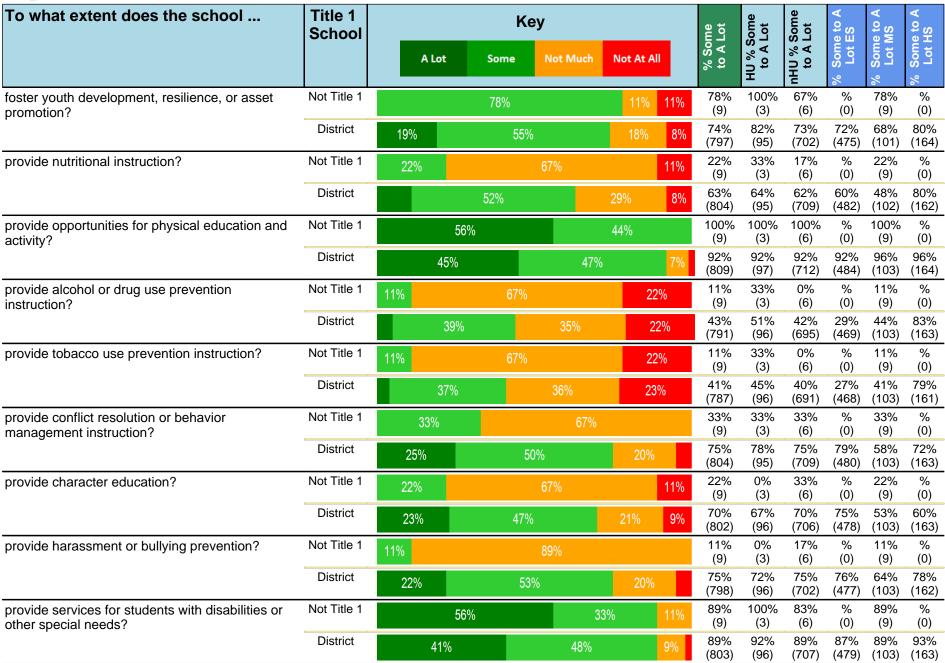


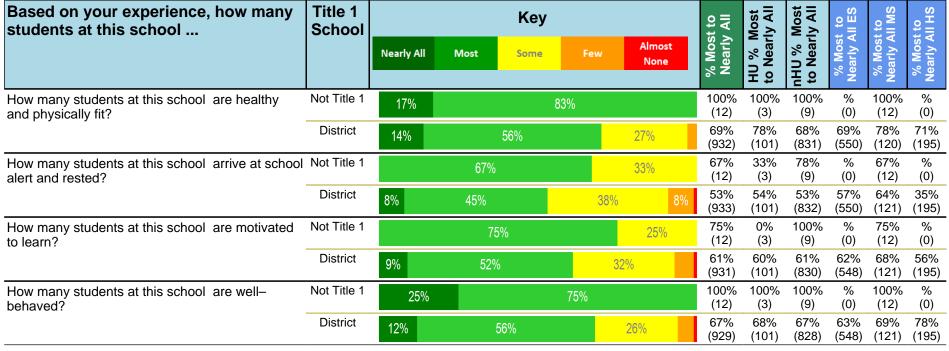


PPS Successful School Survey 2016-17

Do you feel that you need more professional development, training, mentorship or other support to do your job in the following areas?	Title 1 School	Yes	Key Not Applicable	No		% Yes	HU %	nHU % Yes	% Yes ES	% Yes MS	% Yes HS
positive behavioral support and classroom management	Not Title 1	55%			45%	55% (11)	50% (2)	56% (9)	% (0)	55% (11)	% (0)
	District	41%	11%	1% 47%		41% (927)	43% (100)	41% (827)	44% (545)	39% (119)	39% (193)
working with diverse racial, ethnic, or cultural groups	Not Title 1	45%		5	55%		50% (2)	44% (9)	% (0)	45% (11)	% (0)
	District	43%	7% 49%		49%	43% (929)	46% (100)	43% (829)	43% (545)	43% (119)	45% (195)
culturally relevant pedagogy for the school's student population	Not Title 1	42%		58	3%	42% (12)	33% (3)	44% (9)	% (0)	42% (12)	% (0)
	District	46%	11%		43%	46% (927)	56% (100)	44% (827)	46% (543)	48% (120)	45% (195)
serving English language learners (ESL)	Not Title 1	36%		64%)	0% (11)	0% (2)	0% (9)	% (0)	0% (11)	% (0)
	District	47%	13%)	40%	47% (925)	56% (99)	46% (826)	46% (541)	44% (119)	53% (195)
closing the achievement gap	Not Title 1	58%		8%	33%	58% (12)	100% (3)	44% (9)	% (0)	58% (12)	% (0)
	District	45%	13%		42%	45% (926)	56% (101)	43% (825)	46% (543)	44% (118)	43% (195)
serving special education (IEP) students	Not Title 1	40%	10%		50%	40% (10)	100% (1)	33% (9)	% (0)	40% (10)	% (0)
	District	59%		11%	30%	59% (924)	71% (97)	58% (827)	62% (542)	54% (118)	57% (194)
meeting the social, emotional, and developmental needs of youth (e.g., growth mindset)	Not Title 1	67%			33%	67% (12)	67% (3)	67% (9)	% (0)	67% (12)	% (0)
, , , , , , , , , , , , , , , , , , , ,	District	60%		8%	31%	60% (923)	68% (100)	60% (823)	62% (540)	57% (120)	60% (193)
creating a positive school climate	Not Title 1	55%			45%	55% (11)	50% (2)	56% (9)	% (0)	55% (11)	% (0)
	District	50%			44%	50% (923)	63% (98)	49% (825)	50% (540)	51% (119)	55% (195)







Staff Demographics *Group totals may be less or more than survey total as staff can select multiple answers or choose to not answer

		Race / Ethnicity*							Years in School				Years in Position					
Total Surveys	School Type	Asian	Black	Latino	Native American	Pacific Islander	White	<1	1-2	3 - 5	6 - 10	> 10	Yrs <1	Yrs 1-2	Yrs 3-5	Yrs 6-10	Yrs >10	
14	Not Title 1	0	0	2	1	0	8	0	4	5	3	2	0	1	2	3	8	
1176	District	24	32	60	20	5	635	163	219	278	185	253	63	129	196	213	493	

			Sex	cuality /	Sexual (Orientati	Gender*							
School Type	Hetero	Gay	Lesbian	Queer	Bi/Pan	Other	Questioning	Declined	Female	Male	Transgender	Fluid/Non-binary	Other	
Not Title 1	5	1	0	0	1	0	0	2	6	2	0	1	0	
District	569	20	27	19	32	3	2	92	553	182	4	9	7	

PPS Successful School Survey 2016-17

Staff Survey da Vinci

	Staff Position												
School Type	Teacher <gr 5<="" th=""><th>Teacher Gr 5 +</th><th></th><th>Admin</th><th>Nurse/ Health Aide</th><th>Couselor / Psychologist</th><th></th><th>Paraprof/ Assistant/ Aide</th><th>Other Certified</th><th>Other Classified</th><th>Other Service</th><th>Other Role</th></gr>	Teacher Gr 5 +		Admin	Nurse/ Health Aide	Couselor / Psychologist		Paraprof/ Assistant/ Aide	Other Certified	Other Classified	Other Service	Other Role	
Not Title 1	0	10	1	1	0	1	0	0	0	1	0	1	
District	257	363	80	48	0	59	2	82	76	138	6	56	

	Pro	vides se	rvices to	student	s in the	se prograr	Works in an Immersion Program								
School Type	Migrant	Indian Ed	Sp Ed	ELL	TAG	None of these	Other	Chinese	Japanese	Russian	Spanish	Vietnamese	Other		
Not Title 1	0	2	13	3	13	0	0								
District	117	212	758	624	624	193	55	27	9	13	67	5	6		

Notes:

This report has five question types with "Agree or Disagree" questions broken out into two separate tables. In the first and second tables, the "% Agree" columns combine "Strongly Agree" and "Agree" responses. In the third table, the "% Mild to Insignificant" column combines "Mild Problem" and "Insignificant Problem" responses. In the fourth table, the "% Most to Nearly All" column combines "Most Adults" and "Nearly All Adults". In the fifth table, the "% Yes" column shows the percentage of respondents that responded "Yes". And, in the sixth table, the "% Some to a Lot" column combines "A Lot" and "Some".

Historically underserved (HU) includes staff who select any of the following races/ethnicities/ancestry: Black, Latino/Hispanic, Native American, or Pacific Islander. Not HU (nHU) includes staff who select any other race/ethnicities/ancestry.

Percentages are found by dividing the number of respondents who answered a particular way by the total number of respondents. Number of respondents can be found within parentheses.